

CHORDN Semiconductor fuses

European Cylindrical Style AS14 690V: 2-50A



Description

Chordn Semiconductor Protection fuses feature the only 690VAC rating in the industry of similar size (14 x 51) fuses protecting semiconductors. AS14 also has the lowest I²t of all similar fuses and excellent cycling ability. Applications include inverters and small equipment extremely fast response to faults, without the need to carry sustained heavy overloads.

Ratings

Volts: 690VAC/440VDC

Amps: 2 - 50A

I.R. AC: 100KA/200KA

I.R. DC: 50KA

Speed/Characteristic: aR Body Style: Cylindrical Material Body: Ceramic

Contact Materials: Silver plated copper

Environmental RoHS Compliant

Standards

IEC 60269-1 IEC 60269-4

Features and Benefits

Low watts loss in a compact size
Used with finger-safe holders/blocks
Lowest I²t for greater protection

Excellent cycling ability gives advantage in a

Excellent cycling ability gives advantage in equipment design

Typical Applications

DC common bus DC drives Power converters/rectifiers

Reduced voltage starters



CHORDN Semiconductor fuses

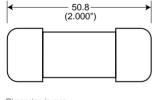
European Cylindrical Style AS14 690V: 2-50A

Catalog Numbers

Electrical Characteristics					Ordering Information		Dimensions
Size	Rated Current	Pre-arcing I ² t (A ² s)	Clearing I²t @ Rated Voltage (A²s)	Watts Loss	Part number	Carton qty	Figure Number
14 x 51mm (%6" x 2")	2 4 6 8 10 12 16 20 25 32 40 50	1.6 2.5 3.6 10 26 44 58 68 84 200	 11 28 38.5 50 70 230 375 600 750 1800	1.5W 3.0W 4.0W 4.8W 5.5W 6.0W 7.0W 7.6W 8.0W 9.0W	AS14-2A AS14-4A AS14-6A AS14-10A AS14-12A AS14-16A AS14-20A AS14-25A AS14-32A AS14-40A AS14-50A	10	Fig.1

- Interrupting rating 100KA RMS Symmetrical. Please contact us if you need interrupting rating 200KA.
- Watts loss provided at rated current.
- CE Component Acceptance: 2 50A.

Dimensions



Dimension in mm. 1mm = 0.0394" 1" = 25.4mm

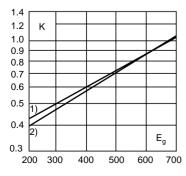


Fig.1

Electrical Characteristics

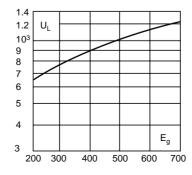
Total Clearing I2t

The total clearing I^2t at rated voltage and at power factor of 15% are given in the electrical characteristics. For other voltages, the clearing I^2t is found by multiplying by correction factor, K, given as a function of applied working voltage, E_q , (RMS).



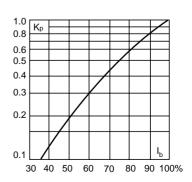
Arc Voltage

This curve gives the peak arc voltage, U_L , which may appear across the fuse during its operation as a function of the applied working voltage, E_g , (RMS) at a power factor of 15%.



Power Losses

Watts loss at rated current is given in the electrical characteristics. The curve allows the calculation of the power losses at load currents lower than the rated current. The correction factor, $K_p,$ is given as a function of the RMS load current, $I_b,$ in % of the rated current .



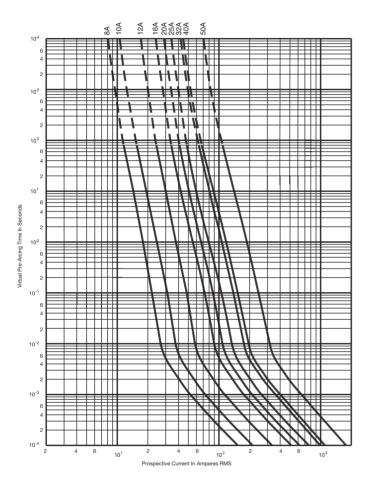


CHORDN Semiconductor fuses

European Cylindrical Style AS14 690V: 2-50A

AS14 690V:2-50A

Time-Current Curve



Peak Let-Through Curve

